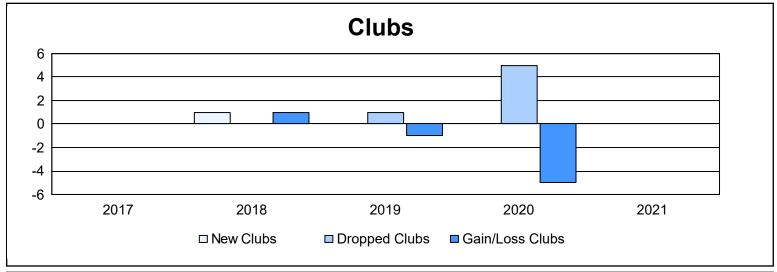
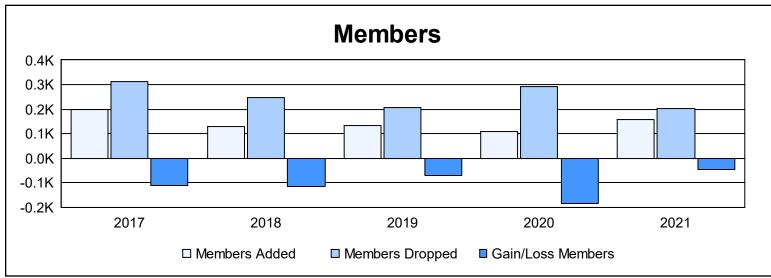
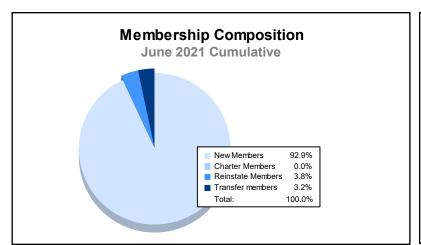
District 333 D

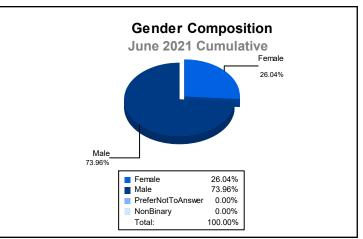
As of June 2021 Cumulative

Year	New Clubs	Dropped Clubs	Gain/ Loss Clubs	New Members	Charter Members	Reinstate Members	Transfer Members	Total Member Added	Total Members Dropped	Gain/ Loss Members
2016-2017	0	0	0	197	0	1	0	198	311	-113
2017-2018	1	0	1	105	20	4	1	130	247	-117
2018-2019	0	1	-1	134	0	0	1	135	207	-72
2019-2020	0	5	-5	106	0	0	3	109	292	-183
2020-2021	0	0	0	145	0	6	5	156	201	-45
Average	0	1	-1	137	4	2	2	146	252	-106









MBR0065 Page 2 of 2 9/7/2021 3:00:32AM